

Lumistar Lumistrob LS 55-LED

A stroboscope is a flash device that emits flashes of light at very regular intervals. In a dark environment, movements appear choppy, like a sequence of still images.

• Safety Instructions:

- The use of stroboscopes can trigger epileptic seizures in susceptible persons.
- Do not touch observed machines or objects.
- Do not look into the LED beam and never point it at people or animals.
- Never point the LED beam at mirrors or other reflecting surfaces. The uncontrolled deflected beam could hit people or animals.
- Use the product only as intended and within the parameters specified in the technical data.

• Push button functions:

- Switching the lumistrobe on or off by pressing any button once
- Higher speed of light flashes by pressing and holding button 1
- Reduced speed of light flashes by pressing and holding button 2
- When the desired flash speed is reached, release the button. This setting is saved.
- Protection class: Dust-tight and protected against water jets, IP 65 to EN 60529/ DIN VDE 0470 Part 1
- Operating voltage: 24 V AC/DC; 120-230 V AC
- Flash frequency: 1-110 Hz
- Pulse width: 1 ms
- Step width: 250 µs
- External pulse input: 12-24 V max. 1 KHz

• Mounting options:

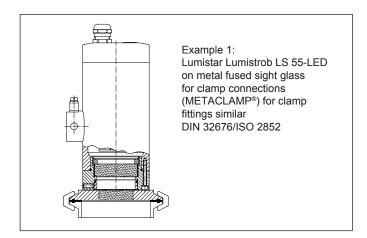
- The Lumistar Lumistrob LS 55-LED is attached via the mounting bracket. When using metal fused sight glasses, it can also be fixed over the flange.
- An optimal application is in connection with metal fused sight glasses (METAGLAS®) as well as in the BioControl range (NEUMO). METAGLAS® works very successfully with clamp connections (METACLAMP®) but also in NA-Connect

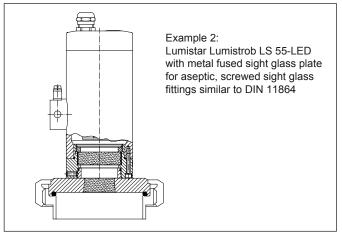
• In the sterile area, the following mounting method has proven itself:

- The luminaire is put over a special beaded edge of the counterflange and locked in place. Sealing towards the light glass is effected by an inserted O-ring.
- An alternative is also the fixing by means of a clamp connection on a clamping socket similar to DIN 32676/ISO 2852.
 The connecting piece to the clamp connection is a special ring construction with a fused-in sight glass (metal-glass fusion).
 See example 1.
- When used in screwed sight glasses, a metal-glass ring is equipped with an additional collar over which the Lumistar Lumistrob is slipped. See example 2.



Lumistar Lumistrob LS 55-LED



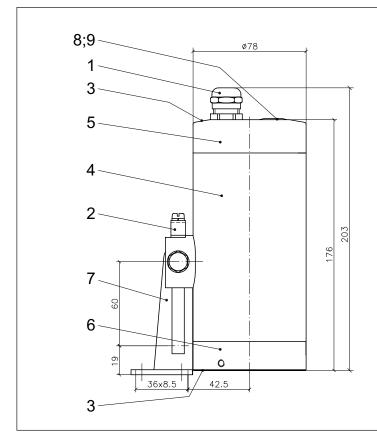


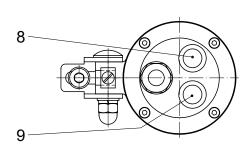
Mounting options



Lumiglas

• Dimensions for Lumistar Lumistrob LS 55-LED:





- 1 Cable gland M16x1.5
- 2 Protective conductor terminal outside
- 3 Screw plugs M4x25 A2
- 4 Enclosure body
- 5 Connection cover
- 6 Sight glass
- 7 Housing attachment (hinged bracket)
- 8 Push button 1
- 9 Push button 2

• Parts, design and materials:

- Lamp body (4) and lamp head/cover (5): stainless steel 1.4404/aluminium
- Cable gland M16x1.5 (1)
- Light transmission as a unit, made of ring (stainless steel/aluminium) and glass (6)
- Hinged bracket (7): stainless steel 1.4301 (to be ordered separately)
- Weight: stainless steel: 3.6 kg; aluminium: 1.5 kg
- Accessories (to be ordered separately)
 - Fastening of hinged bracket, part no. 0354.025.00
 - Fastening of plug-in flange for use with screwed sight glass fittings (on request)
 - -Beam angle: 11° or 26°

• Order data:

Pos.	Operating voltage	Part no.
Lumistrob LS 55-LED stainless steel		
1	24 V AC/DC	3541.898.00
2	120-230 V AC	3541.899.00
Lumistrob LS 55-LED aluminium (on request)		
3	24 V AC/DC	3541.998.00
4	120-230 V AC	3541.999.00

e. g. Lumistar Lumistrob LS 55-LED, 24 V AC/DC, part no. 3541.898.00



PAPENMEIER

All dimensions in mm unless stated otherwise. Picture credits: @F.H. Papenmeier GmbH & Co. KG. Subject to change without prior notice. 03.20